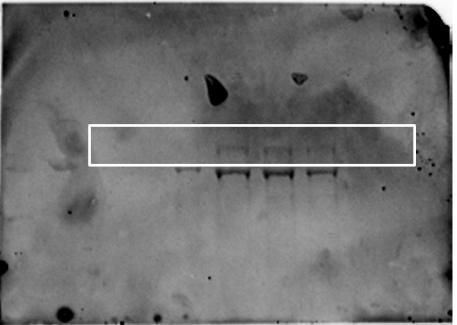
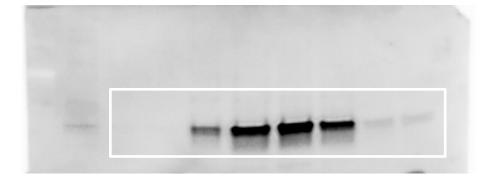
# Full unedited gel for Figure 1E Dystrophin:

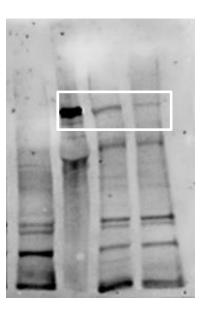


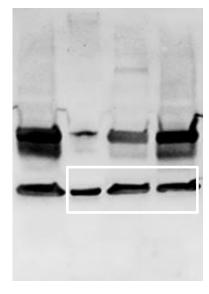
## γ-Tubulin:



## Full unedited gel for Figure 1G


Dystrophin:

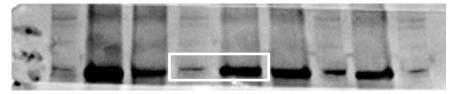




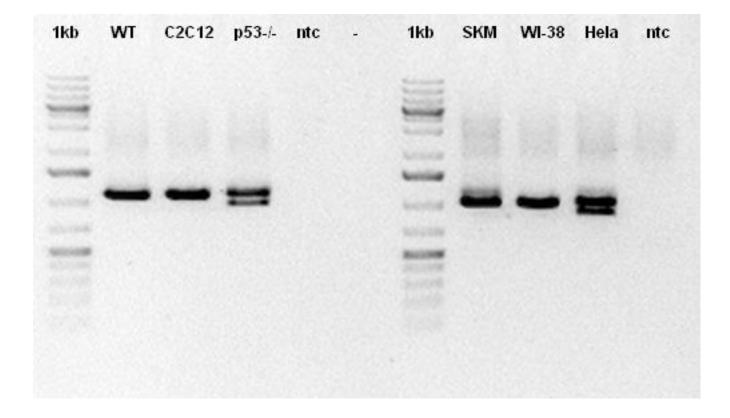
## Full unedited gel for Figure 1H

Dystrophin:



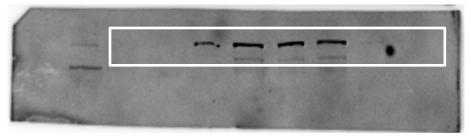


## Full unedited gel for Figure 1J and 1K

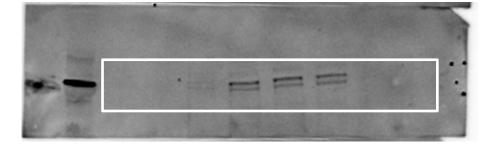


## Full unedited gel for Figure 2E

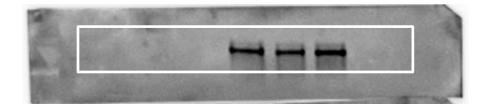
Utrophin:



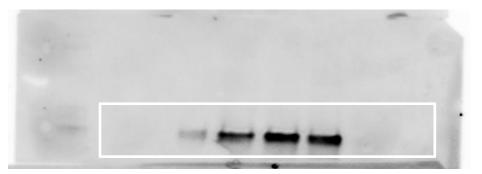




Calpain-3:

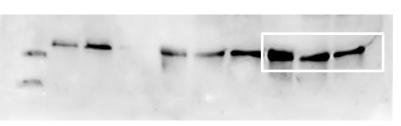


 $\gamma$ -Tubulin:



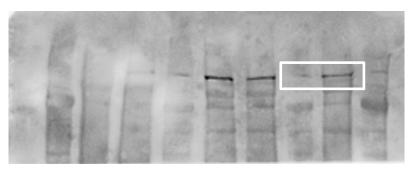
## Full unedited gel for Figure 2G

Utrophin: Dysferlin: **5**00 Calpain-3: -

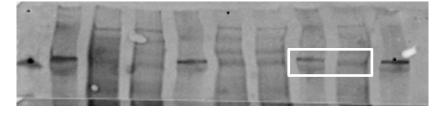


#### Full unedited gel for Figure 2H

Utrophin:



## Dysferlin:



Calpain-3:

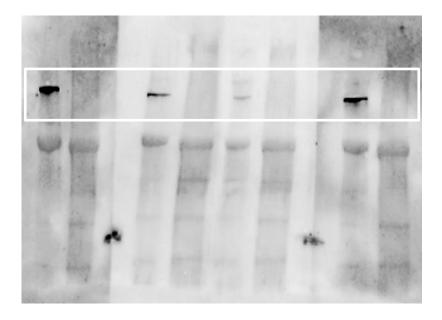
GAPDH:



Same gel as for Figure 1H! (same experiment, but different lanes chosen for presentation)

## Full unedited gel for Supplemental Figure 1A

Dystrophin:



## Full unedited gel for Supplemental Figure 3C

## Dystrophin:

